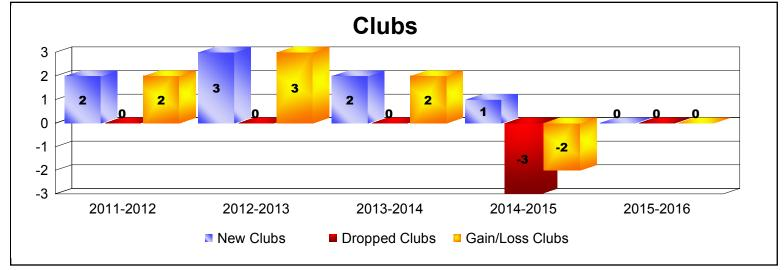
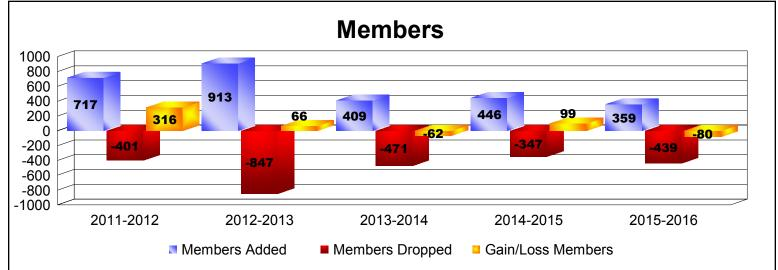
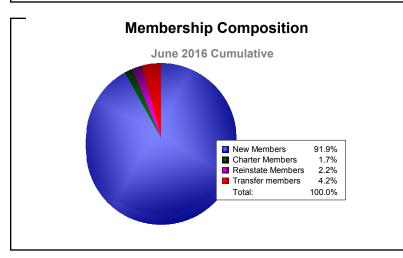
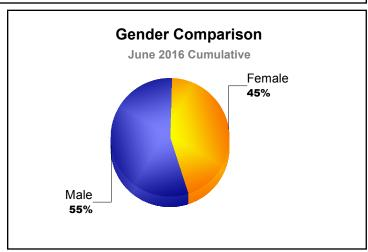
District 300A3 As of June 2016 Cumulative

Year	New Clubs	Dropped Clubs	Gain/ Loss Clubs	New Members	Charter Members	Reinstate Members	Transfer Members	Total Member Added	Total Members Dropped	Gain/ Loss Members
2011-2012	2	0	2	555	67	93	2	717	-401	316
2012-2013	3	0	3	670	142	87	14	913	-847	66
2013-2014	2	0	2	329	66	9	5	409	-471	-62
2014-2015	1	-3	-2	382	37	19	8	446	-347	99
2015-2016	0	0	0	330	6	8	15	359	-439	-80
Average	2	-1	1	453	64	43	9	569	-501	68









MBR0065 Page 1 of 1 9/15/2016 10:43:08AM